

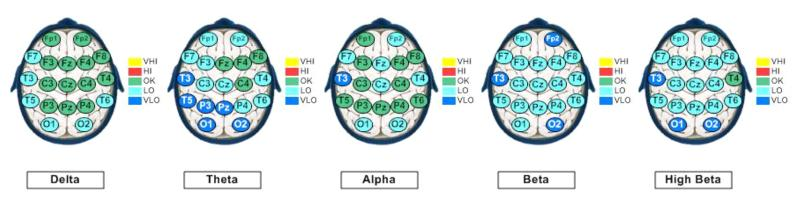
Brain Map Compare Report

Client Number: 0 Date Created: 1/1/0001

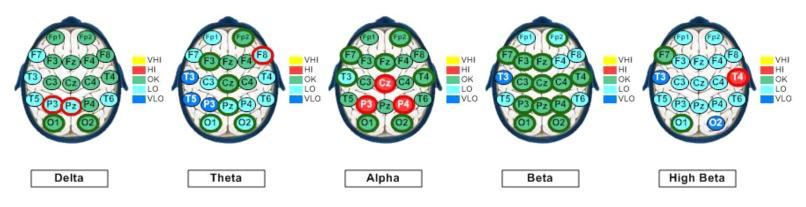


31% Overall Change

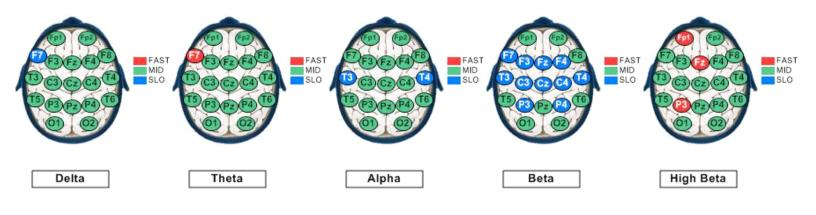
Magnitude - JLT 4 (Eyes Closed) : 11/29/2013



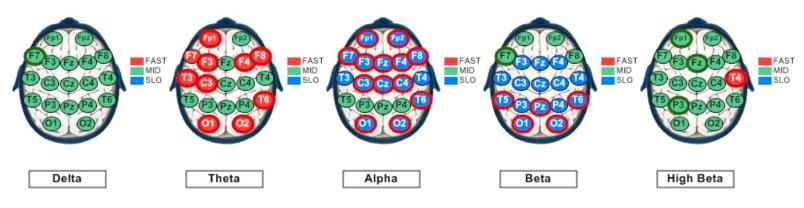
Magnitude - JLT 5 (Eyes Closed) : 4/13/2014



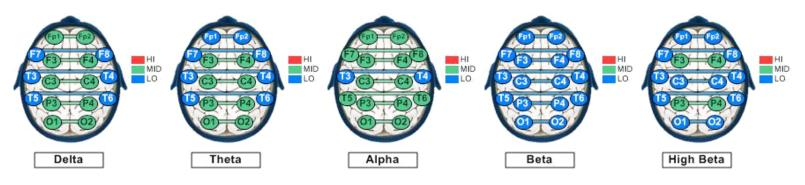
Dominant Frequency - JLT 4 (Eyes Closed) : 11/29/2013



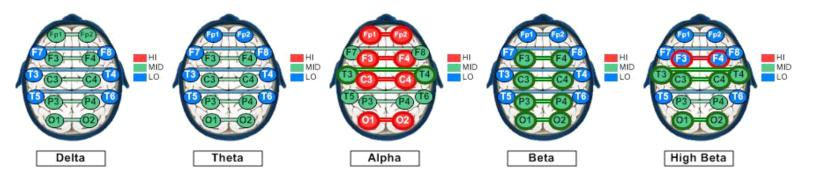
Dominant Frequency - JLT 5 (Eyes Closed) : 4/13/2014



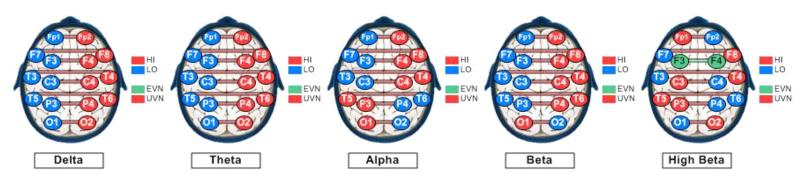
Inter-Connectivity - JLT 4 (Eyes Closed) : 11/29/2013



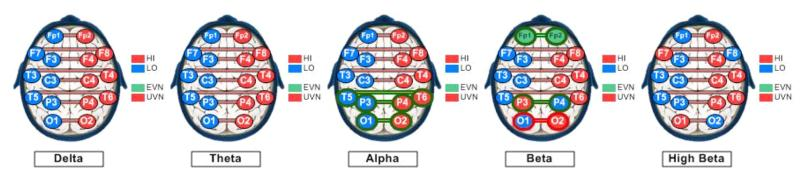
Inter-Connectivity - JLT 5 (Eyes Closed) : 4/13/2014



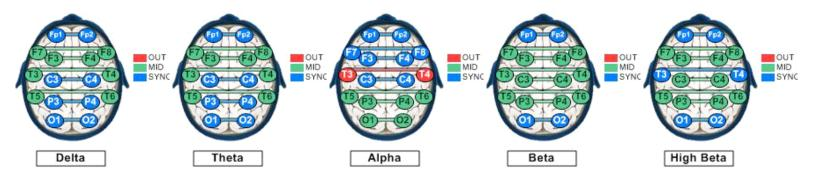
Asymmetry - JLT 4 (Eyes Closed) : 11/29/2013



Asymmetry - JLT 5 (Eyes Closed) : 4/13/2014



Phase - JLT 4 (Eyes Closed) : 11/29/2013



Phase - JLT 5 (Eyes Closed) : 4/13/2014

